



Safety Device – DS2000

The safety device DS2000 according to DIN EN ISO 5175-1:

- Avoids dangerous gas mixtures by a gas non-return valve (NV)
- Stops flashback through flame arrestor (FA)
- A temperature-sensitive cut-off valve stops the gas flow when a predetermined temperature is exceeded (TV)
- Interrupts the further gas flow on pressure shock by a resettable pressure-sensitive cut-off valve (PV)
- A dust filter protects the gas non-return valve against contamination
- Every safety device is 100% tested
- All metal components in brass 2.0401 / spring 1.4310

Safety elements of the Hi-Lo UK DS2000

- NV Gas Non-return valve
- FA Flame arrestor
- TV Temperature-sensitive cut-off valve
- PV Pressure-sensitive gas cut-off valve

Additional Features:

DF Dust Filter

Maintenance:

The safety devices are to be tested by a qualified and authorised person at regular intervals according to country specific regulations. The safety device is to be tested for gas tightness, gas flow and gas return at least once a year.

We would be pleased to offer you the flashback arrestor testing unit model PVGD. It is not allowed to open the safety devices.

Technical Data:

Gas Types:	Acetylene (A)	Hydrogen (Industrial Ga		Natural Gas (Methane) (M)	Oxygen (O)	Compressed Air (D)			
			,	Propane (P)		',			
Working Pressure:	0.15 MPa	0.40 MPa	1	0.50 MPa	1.50 MPa	1.50 MPa			
	1.5 bar	4.0 bar		5.0 bar	15.0 Bar	15.0 bar			
Cracking Pressure:	50 mbar position-independent								
Gas Temperature:	-20°C up to +70°C (Oxygen -20°C up to +60°C)								
Ambient	-20°C up to + 70°C								
Temperature:									
Threads:	G3/8LH				G1/4RH				
EN 560		M16x1.5	G3/8RH						
ISO / TR 28821		UNF9/16-	M16x1.5RH						
		UNF5/8-1	UNF9/16-18RH						
		1/4NP	UNF5/8-8RH						
Manager and weight	Diamet	tor		Length	1/4NPT				
Measure and weight	Diameter 46.0mm		122.0mm		Weight 491.0q				
Applications									
Applications									
Process:	Weldir	ng	Cutting		Heating				
	Up to 30	mm	Up to 700mm		>100mm				







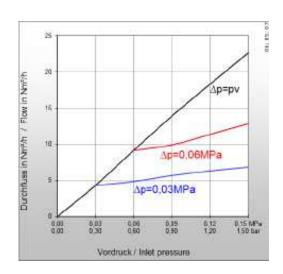
Type: DS2000 Flow rates (air): Pv= Primary pressure Ph = Secondary pressure

 Δp = Primary pressure minus Secondary pressure

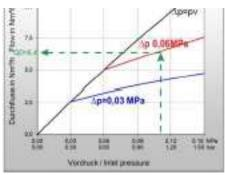
Conversion Factors:

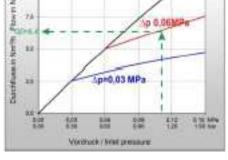
0,1 MPa = 1 bar = 100 kpa = 14,504 psi 1 m3/h = 35,31 cu ft/h

		Н			М		Е	L
QG >	C ₂ H ₂	H ₂	C₃H ₈	CH ₄ +C	CH ₄	O ₂	C ₂ H ₄	C₃H ₆
F	1.2	3.8*	0.90	1.25	1.4	0.95	1.02	0.92



* Conversion factor 2.5 for devices comprising a flame arrestor The conversion factor for free flow is 3.8 (Reference: BAM report 220, D .Lietze) Example:





QG = QD x F

QG \triangleright A = 6,4 x 1,2 = 7,68 m³/h C2H2

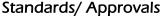
QG = flow / gas type

F = conversion factor

QD = flow / air

Certification / Technical Standards / Rules

BAM Federal Institute for Materials Research and Testing, UL Underwriters Laboratories Inc., DGUV employer's liability insurance association rules and regulations, DVS German Association for Welding, Cutting and Allied Processes, TRBS German Technical rules for operation safety.



Company certified according to ISO 9001:2015 and ISO 14001:2015,

CE-marking according to: Pressure Equipment Directive 2014/68/EU

